HoneyBlack®

120 HALF-CUT MONOCRYSTALLINE CELLS

310-335W POWER OUTPUT RANGE

19.9% MAXIMUM EFFICIENCY

O/+5W POSITIVE POWER TOLERANCE

Founded in 1997, Trina Solar is the world's leading comprehensive solutions provider for solar energy. We believe close cooperation with our partners is critical to success. Trina Solar now distributes its PV products to over 60 countries all over the world. Trina Solar is able to provide exceptional service to each customer in each market and supplement our innovative, reliable products with the backing of Trina Solar as a strong, bankable partner. We are committed to building strategic, mutually beneficial collaboration with installers, developers, distributors and other partners.

Comprehensive Product And System Certificates

 IEC61215/IEC61730/UL1703

 IEC61701
 Salt Mist Corrosion

 IEC62716
 Ammonia Corrosion

 IEC60068
 Blowing Sand

 IS09001; IS014001; 0HSAS18001





1	`)

High power output

- Multi busbar technology combined with mono PERC cells
- Maximize limited space with up to 199 W/m² power density

Outstanding visual appearance

- Ideal for residential rooftop application
- Designed with aesthetics in mind
- Ultra-thin, virtually invisible busbars



Half-cut cell design brings higher efficiency

- Low thermal coefficients for higher energy yield
- at elevated operating temperatures
- Reduced interconnection losses



Highly reliable due to stringent quality control

- Over 30 in-house tests (UV, TC, HF, and many more)
- In-house testing goes well beyond certification requirements
- PID resistant
- 2x 100% inline EL ispection



Certified to withstand challenging environmental conditions

- Salt Mist Corrosion
- Ammonia Corrosion
- Blowing Sand




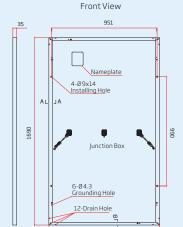
HoneyBlack[™]

TSM-DD06M.05(II)

DIMENSIONS OF PV MODULE

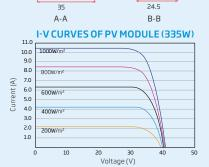
TSM-DD06M.05(II) (unit: mm)



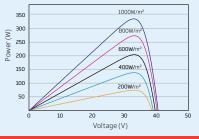




996



P-V CURVES OF PV MODULE (335W)





ELECTRICAL DATA @ STC	TSM-310	TSM-315	TSM-320	TSM-325	TSM-330	TSM-335
Peak Power Watts-PMAX (Wp)*	310	315	320	325	330	335
Power Output Tolerance-PMAX (W)	0/+5	0/+5	0/+5	0/+5	0/+5	0/+5
Maximum Power Voltage-UMPP(V)	33.0	33.2	33.4	33.6	33.8	34.0
Maximum Power Current-Impp (A)	9.40	9.49	9.58	9.67	9.76	9.85
Open Circuit Voltage-Uoc (V)	39.9	40.1	40.3	40.4	40.6	40.7
Short Circuit Current-Isc (A)	10.03	10.12	10.20	10.30	10.40	10.50
Module Efficiency η™ (%)	18.4	18.7	19.0	19.3	19.6	19.9

STC: Irradiance 1000 W/m², Cell Temperature 25 °C, Air Mass AM1.5 \ast Measuring tolerance: $\pm 3\%$

ELECTRICAL DATA @ NMOT	TSM-310	TSM-315	TSM-320	TSM-325	TSM-330	TSM-335
Maximum Power-PMAX (Wp)	235	238	242	246	250	254
Maximum Power Voltage-U _{MPP} (V)	31.0	31.2	31.4	31.6	31.7	31.9
Maximum Power Current-Impp (A)	7.57	7.64	7.71	7.79	7.86	7.94
Open Circuit Voltage-Uoc (V)	37.6	37.8	38.0	38.1	38.3	38.4
Short Circuit Current-Isc (A)	8.08	8.15	8.22	8.30	8.38	8.46

NMOT: Irradiance 800 W/m², Ambient Temperature 20 °C, Wind Speed 1 m/s.

MECHANICAL DATA	
Solar Cells	Monocrystalline
Cell Orientation	120 cells (6 x 20)
Module Dimensions	1690 × 996 × 35 mm
Weight	18.0 kg
Glass	3.2 mm, High Transmission, AR Coated Heat Strengthened Glass
Encapsulant Material	EVA
Backsheet	Black
Frame	35 mm Anodized Aluminium Alloy
J-Box	IP 68 rated
Cables	Photovoltaic Cable 4.0mm², Portrait: N 140mm/P 285mm, Landscape: N 1200 mm /P 1200 mm
Connector	T54

TEMPERATURE RATINGS

NMOT (Nominal Module Operating Temperature)	41°C(±3K)
Temperature Coefficient of PMAX	- 0.36%/K
Temperature Coefficient of Uoc	- 0.26%/K
Temperature Coefficient of Isc	0.04%/K

PACKAGING CONFIGURATION

Modules per box:	30 pieces
Modules per 40' container:	780 pieces


WARRANTY

- 10 year Product Workmanship Warranty
- 25 year Performance Warranty
- (Please refer to product warranty for details)

MAXIMUM RATINGS

Operational Temperature	-40 to +85°C		
Maximum System Voltage	1000 V DC (IEC)		
Max Series Fuse Rating	20 A		
Snow Load	5400 Pa (3600 Pa*)		
Wind Load 2400 Pa (1600 Pa*			
*design load with safety factor 1.5			

(DO NOT connect Fuse in Combiner Box with two or more strings in parallel connection)



CAUTION: READ SAFETY AND INSTALLATION INSTRUCTIONS BEFORE USING THE PRODUCT.

© 2020 Trina Solar Limited. All rights reserved. Specifications included in this datasheet are subject to change without notice. Version number: TSM_EN_2020_A www.trinasolar.com